EVALUATION OF THE EFFICIENCY OF FERTILIZERS BY USING THE LABELLED NITROGEN

Emilia NICU¹, Traian Mihai CIOROIANU², Mihail DUMITRU², Carmen SÎRBU², Claudia Elena PREDA²

¹University of Agronomic Sciences and Veterinary Medicine of Bucharest, 59 Mărăști Blvd, District 1, Bucharest, Romania ²National Research and Development Institute for Soil Science, Agro-chemistry and Environment Protection-RISSA, Bucharest, 61 Mărăsti Blvd., 011464, District 1, Bucharest, Romania

Corresponding author email: cioroianu icpa@yahoo.com

Abstract

It is known that extraradicular fertilizers or those containing substances that have a growth-stimulating effect indicated that only the use of biostimulants in the treatment of crops does not often lead to significant effects on production and quality. In these cases, the "explosive" vegetative development of the plant must be supported by an additional nutrients contribution necessary for nutrition. This phenomenon is obvious in the case of poor basic fertilization, on degraded soils, as well as in the case of unbalanced fertilization in macronutrients. The carried out research aimed to establish, using as a 15N isotope tracer, the contribution of foliar fertilizers containing natural organic substances, to increase the efficiency of the use of different forms of nitrogen from the soil applied fertilizer.

The efficient use of nitrogen has a positive effect on the quality of the sunflower crop. The incorporation into the NPK matrix with protein hydrolysate, substances that also have a role of biostimulator has led to increases in the production of green mass, up to 6% compared to the control fertilizer.

Key words: fertilizer, sunflower, protein hydrolysate, isotope, labelled nitrogen.

INTRODUCTION

Agroecosystems rely on inputs including organic and chemical fertilizers with nitrogen to support high productivity. Many fertilizers are composed of organic substances that contain, in addition to other elements, different amounts of organic nitrogen, such as, protein hydrolysate (Colla et al., 2014; Sestili et al., 2018), humic substances (Olivares et al., 2017; Tudor et al., 2017), plant or algae extracts (Craigie et al., 2011; Möller et al., 2015; Amirkhani et al., 2016). However, nitrogen is an extremely mobile element, which could make efficient management a difficult task regarding situations where significant losses can occur due to leaching such as nitrate, ammonia leakage and nitrogen gas emissions (Zhang et al., 2012; Inselsbacher et al., 2013).

Generally, the products involving biostimulant role are organic substances, which, applied in low concentrations, take part in the physiological processes of plant growth and development, with favorable effects, both quantitative and qualitative on the crops, while reducing the losses due to the transport and storage of the products, reducing the pollutant impact of chemical fertilization on the environment at the same time (Yang et al., 2013; Colla et al., 2014; Tudor et al., 2017).

There is a tendency for nitrogen overfertilization to increase production in sunflower crops but it has been observed that the yield can be about 50% (Scheiner et al., 2002).

On this line, remarkable results have been achieved during the investigation of the nutrients sources, their speed circulation in plants and interaction between them, as factors of particular importance in examining the efficiency of the imputations of nutrients in the culture system (Bengtsson & Bergwall, 2000; Takebayashi et al., 2010).

The use of nuclear techniques allows acquaintance providing great accuracy the quantities of nutrients differentially absorbed by plants from soil and from fertilizers following their evolution in plants, as well as the transformations that take place in the soil-plantfertilizer complex system (Reddy et al., 1993; Scheiner et al., 2002; Stevens et al., 2005; Watzka & Buchgraber, 2006; Rasmussen et al., 2008). Also, in the researches carried out using the 15N isotope on sunflower plant, the mechanisms of penetration and translocation in the different organs of the plants, of the three forms of existing nitrogen in fertilizers, amidic, nitric, ammonia have been followed.

MATERIALS AND METHODS

A scientific approach regarding rational use of fertilizers, as well as the analysis of nutritional processes can be addressed for application on soil and plant, and it can be done using stable and/or radioactive isotopes (Mihalache et al., 2019).

The paper presents the results obtained from the experiments that took place in the vegetation house on the sunflower plant. The aim was to evaluate the effect of foliar application of some organic fertilizers, containing protein hydrolysate of plant origin and various forms of mineral nitrogen marked 15N.

The two fertilizers were prepared in the laboratory:

- FERT fertilizer including an NPK matrix containing secondary elements and microelements and
- HIDROFERT including NPK type matrix containing secondary elements, microelements and hydrolyzed soy protein.

The vegetable protein hydrolysate used for introduction into the NPK-type fertilizer matrix was acquired from soybean grist with a nitrogen content ranging between 7 and 8%, following the mixed hydrolysis with a first chemical and subsequent enzymatic step with Alcalase 2.4 L, for 3 hours under 65° C, using a pH of 8, followed by stabilization for 30 minutes under 85° C. The degree of hydrolysis of sunflower meal ranged between 56 and 60% relative to the total nitrogen composition.

The fertilizers experimentally achieved had the following chemical characteristics, presented in the Table 1.

Chemical characteristics	FERT	HIDROFERT	
Chemical characteristics	Content (%)		
Nitrogen, N total, including:	18.52	21.16	
ammoniacal	3.62	3.98	
nitric	5.41	6.05	
amidic	9.49	9.45	
organic	0	1.68	
Phosphorus, P ₂ O ₅	18.34	19.16	
Potassium, K ₂ O	18.18	18.97	
Boron, B	0.01	0.01	
Copper, Cu	0.005	0.006	
Iron, Fe	0.047	0.052	
Magnesium, MgO	0.23	0.25	
Manganese, Mn	0.023	0.025	
Molybdenum, Mo	0.001	0.001	
Sulfur, SO ₃	0.45	0.51	
Zinc, Zn	0.01	0.01	
Organic substances, including:	0.57	10.42	
protein hydrolysate	0	9.7	
free amino acids	0	0.08	
pH	6.58	6.72	

Table 1. Chemical characteristics of FERT and HIDROFERT fertilizers

The experiments were organized in the vegetation house, having as a test the sunflower (*Helianthus annuus* L.) NEOMA variety. The choice of sunflower as a test plant was due to the advantage offered by the foliage, which has a great holding power of the fertilizer solution when it is applied to the leaves.

The agrochemical experiments on the sunflower culture, the NEOMA variety, were carried out on a chernozem soil with the following physico-chemical characteristics (Table 2).

Humus	Nitrogen	Mobile phosphorous	Mobile potassium	Corg	Mobile forms of cations in solution of ammonium acetate + EDTA at pH = 7		рН		
	_	(PAL)	(KAL)		Zn	Cu	Fe	Mn	_
(%)	(%)	(mg/kg)	(mg/kg)	(%)	(mg/kg)		pH unit		
3.48	0.17	146	224	2.01	13.1	2.74	86	8.6	6.78

Table 2. Physico-chemical characteristics of the used soil

The experiences that have taken place have involved the following activities:

 \succ agrochemistry characterization of the used soil;

> organizing and setting up the experience in Mitscherlich vegetation vessels type containing 10 kg cambic loam soil;

> basic fertilization by incorporation into the soil, before sowing ($N_{180}P_{45}K_{45}$), this means 180 kg of nitrogen, 45 kg of phosphorus and 45 kg of potassium per hectare;

➤ watering responsibilities, at about 50% of the water capacity of the soil;

➢ the sowing itself, making sure that the seed material is more uniform, calibrated (appearance, weight);

 \triangleright fertilization using fertilizers containing ¹⁵N isotopically labeled nitrogen in the amidic,

ammoniacal and nitric groups after sprouting with a dose of 30 mg $^{15}\mathrm{N/pot}$ and 10 mg $^{15}\mathrm{N/plant};$

> the maintenance of the plants, following daily watering conditions using 70% water of the field capacity;

> diluted fertilizer solutions preparation and application on plants, 10 ml solution / 1% plant concentration must be established;

 \triangleright number of foliar treatments 3 following intervals of 7 days.

For each of the combinations of experimental factors, 3 experiments of 3 plants per vessel were provided.

The experimental scheme of agrochemical testing is presented in Table 3.

No. var.	Codes	Basic fertilization	Foliar fertilization	¹⁵ N nitrogen species applied
V1	WBF	Without basic fertilization	Without foliar application	-
V2	WBF+FERT	Without basic fertilization	Foliar application Fert	-
V3	WBF+HFERT	Without basic fertilization	Foliar application Hidrofert	-
V4	BF + 15N-NH2	Basic fertilization (N180P45K45)	Without foliar application	¹⁵ N-NH ₂
V5	BF + 15N-NH4	Basic fertilization (N180P45K45)	Without foliar application	¹⁵ N-NH4
V6	BF + 15N-NO3	Basic fertilization (N180P45K45)	Without foliar application	¹⁵ N-NO ₃
V7	BF + 15N-NH2 + FERT	Basic fertilization (N180P45K45)	Foliar application with Fert	¹⁵ N-NH ₂
V8	BF + 15N-NH4 + FERT	Basic fertilization (N180P45K45)	Foliar application with Fert	¹⁵ N-NH ₄
V9	BF + 15N-NO3 + FERT	Basic fertilization (N180P45K45)	Foliar application with Fert	¹⁵ N-NO ₃
V10	BF + 15N-NH2 + HFERT	Basic fertilization (N180P45K45)	Foliar application with Hidrofert	¹⁵ N-NH ₂
V11	BF + 15N-NH4 + HFERT	Basic fertilization (N180P45K45)	Foliar application with Hidrofert	¹⁵ N-NH4
V12	BF + 15N-NO3 + HFERT	Basic fertilization (N180P45K45)	Foliar application with Hidrofert	¹⁵ N-NO ₃

Table 3. Experimental scheme of agochemically testing

The following ¹⁵N labeled fertilizers applied by incorporation into soil using a dose of 30 mg / vessel were used in the experiments:

20% amide (-NH₂) labeled ¹⁵N nitrogen urea;
 20% nitric (-NO₃) labeled ¹⁵N nitrogen ammonium nitrate;

 \geq 20% ammoniacal (-NH₄) labeled ¹⁵N nitrogen ammonium nitrate.

After 45 days of sprouting, these plants were harvested as green mass and dried in order to perform isotopic examination and analyze the chemical elements content. (N, P, K, Ca, Mg, Zn, Cu, Fe and Mn).

RESULTS AND DISCUSSIONS

The isotopic determinations of the dried plant material samples were performed using a Thermo Delta V mass spectrometer (IRMS) with an interface for elemental analysis NC 2500 and they were pursued:

> examining the isotopic ratio (R) or the percentage of atoms, $AT\%^{15}N/^{14}$, in the samples of plant material depending on the ¹⁵N species applied;

> examining the $\delta^{15}N$ (delta) parameter, which represents the accumulation of the ¹⁵N isotope in

the analyzed sample. This represents the corrected value of the ¹⁵N isotope measured against a primary reference scale. The main reference scale for δ^{15} N used was atmospheric air. The value of δ^{15} N is given by the formula δ^{15} N=1000 (Rsample-Rstandard)/Rstandard and expressed in units per million (‰);

> 15 N isotope export in sunflower plant according to the 15 N species applied;

➤ total nitrogen (%).

The experimentally acquired results and their interpretation are presented in the Figures 1, 2 and 3.

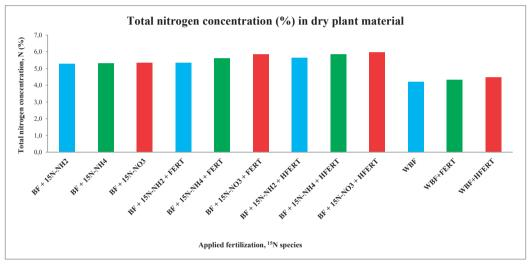


Figure 1. Evolution of nitrogen concentration in plant material depending on the basic and foliar fertilization applied

The nitrogen concentration examined in the vegetal material ranged between 4.21% for the variant without basic or foliar fertilization and 5.93% for the variant using basic fertilization and Hidrofert foliar fertilizer.

Figure 1 shows that the foliar application of the 2 fertilizers on the soil fertilized with NPK fertilizer led to an increase in the concentration of nitrogen in dry plant material for each form of nitrogen.

The highest concentrations of nitrogen accumulated in the plant biomass were recorded for Hidrofert foliar application.

A more accurate picture of the export phenomenon of nitrogen nutrient depending on the applied fertilization can be seen in Figures 2 and 3. In the case of applying foliar fertilizers on a soil without basic fertilization, nitrogen increases (relative values) ranged between 2 and 6%, and in the case of basic fertilization this increase was 32-37%. Basic fertilization led to a 20% increase in nitrogen in the unfertilized control plant, and the increase brought by foliar fertilization on a soil with basic fertilization was 5% for Fert and 9% for Hidrofert with hydrolysed protein fertilizer matrix.

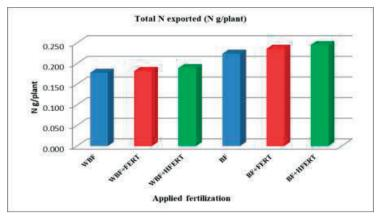


Figure 2. Total nitrogen export depending on the applied fertilization

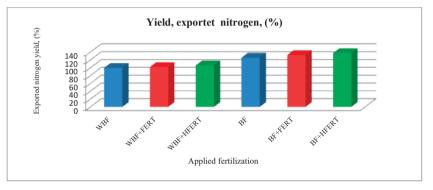


Figure 3. Exported nitrogen yield depending on the applied fertilization

The isotopic determinations of plant material regarding the content and the way of assimilation from the soil into the plant of the nitric, ammoniacal and amidic nitrogen species, have been followed:

> determination of the isotopic ratio (R) AT% ${}^{15}N/{}^{14}N$ in the plant material samples according to the ${}^{15}N$ species applied;

> determining the $\delta^{15}N(\Delta)$ parameter, representing the accumulation of the ¹⁵N isotope in the analyzed sample (‰);

> the export of ${}^{15}N$ isotope in the sunflower plant according to the ${}^{15}N$ species applied radically;

The experimentally acquired results and their interpretation are presented in the following figures (Figures $4 \div 7$).

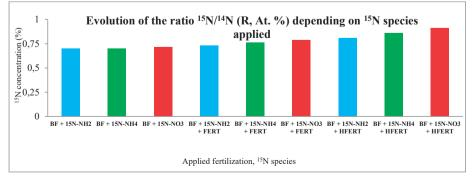


Figure 4. Evolution of the ratio (R, AT ¹⁵N/¹⁴N %) depending on the basic and foliar fertilization applied

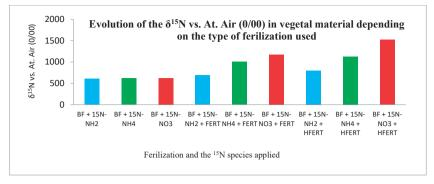


Figure 5. Evolution of the parameter $\delta^{15}N$ (Δ), representing the accumulation of the ¹⁵N isotope in the analysed sample according to the species of marked nitrogen radically applied and foliar fertilization

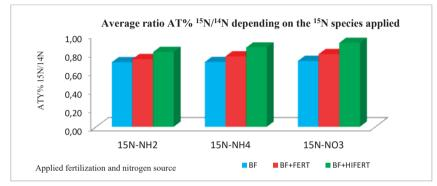


Figure 6. Evolution of the average ratio (R, AT 15N/14N %) depending on the 15N applied species

The analysis of the experimental results revealed that the isotopic ratio (R), $AT\%^{15}N/^{14}$ in the plant material samples increased in the order of basic fertilization, basic fertilization including Fert fertilizer foliar application and basic fertilization including Hidrofert (HFert) foliar application (Figure 5). The average increase of the R isotopic ratio was 8% compared to only the basic fertilization variant for foliar application of Fert fertilizer and 21.9% for HidroFert (HFert) fertilizer. The foliar application of the HidroFert fertilizer (HFert) has led to an increase of 12.9% for the isotopic ratio compared to the Fert fertilizer variant.

Depending on the nitrogen species applied, an increase in the isotopic ratio (R) was noted as follows: amide nitrogen $(-NH_2) <$ ammoniacal nitrogen $(-NH_4) <$ nitric nitrogen $(-NO_3)$, with an increase of 2.1% for the variant using only basic fertilization, of 7.3% in the case of the variant in which Fert foliar fertilization was applied and of 12.2% in the case of the variant in which HidroFert (HFert) foliar fertilization was applied (Figure 6).

For the parameter $\delta^{15}N(\Delta)$ (‰), representing the accumulation of the ¹⁵N isotope, it increased ascending from basic fertilization, basic fertilization including Fert fertilizer foliar application and basic fertilization including HidroFert (HFert) foliar application. The increase of $\delta^{15}N(\Delta)$ was 55.4% compared to only the basic fertilization variant for Fert foliar application and 86.3% for HidroFert (HFert) application. The foliar application of the HidroFert fertilizer (HFert) has led to an increase with 19.9% compared to the Fert fertilizer variant. Depending on the applied nitrogen species, an

Depending on the applied nitrogen species, an increase of the parameter $\delta^{15}N(\Delta)$ in the order of amidic nitrogen (-NH₂) < ammoniacal nitrogen (-NH₄) < nitric nitrogen (-NO₃) was noted, with an increase of 2.8% in the case variant using basic fertilization alone, 70.1% for the variant in which Fert foliar fertilization was applied and 90.2% for the variant in which HidroFert (HFert) foliar fertilization was applied (Figure 7).

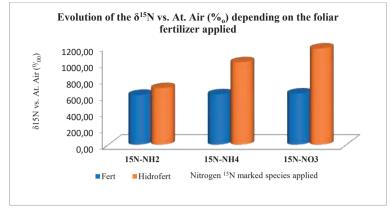


Figure 7. Evolution of the parameter $\delta^{15}N(\Delta)$ (‰) depending on the foliar fertilizer used and the nitrogen ^{15}N marked species applied

CONCLUSIONS

In order to evaluate the degree of translocation of different nitrogen forms from the soil into the plant, the nuclear technique, with the ¹⁵N labeled isotope applied by incorporation into the soil, was used. The degree of translocation was evaluated using the sunflower test plant (*Helianthus annuus* L.). The procedure was performed under foliar application conditions of two fertilizers containing an NPK matrix including microelements, with / without organic protein hydrolysate.

The isotopic ratio (R), AT% ¹⁵N/¹⁴N, in plant material samples increased as follows: basic fertilization, basic fertilization including Fert foliar application and basic fertilization including HidroFert (HFert) foliar application, ranged from 0.698% (15N-NH₂ species) to 0.908% (15N-NO₃ species).

Depending on the nitrogen species applied, an increase in the isotopic ratio (R) as follows: amide nitrogen (-NH₂) < ammoniacal nitrogen (-NH₄) < nitric nitrogen (-NO₃), with an increase of 2.1% in the case of the variant using only basic fertilization, up to 12.2% in the case of the variant in which HidroFert (HFert) foliar fertilization was applied.

Depending on the applied nitrogen species, an evolution of the parameter $\delta 15N (\Delta)$ was noted as follows: amide nitrogen (-NH₂) < ammoniacal nitrogen (-NH₄) < nitric nitrogen (-NO₃), with an increase of 2.8% in the case of the variant using only basic fertilization, of 70.1% in the case of the variant in which Fert foliar

fertilization was applied and of 90.2% in the case of the variant in which HidroFert (HFert) foliar fertilization was applied.

The recovery rate for nitrogen due to foliar fertilization alone ranged between 14.75% (species 15N-NH₂) and 26.53% (species 15N-NO₃). The nitrogen recovery rate due to the presence of protein hydrolysate in the fertilizer matrix was not contrasting for the ¹⁵N labeled species and ranged between 24.19% (15N-NH₂ species) and 24.89% (15N-NH₄ species).

ACKNOWLEDGEMENTS

This research was conducted under the NUCLEU Program, Contract No. 19 34N/2019-Sustainable soils for high-performance agriculture and a healthy environment – SAPS, Project PN 19 34 03 01 "Innovative products for sustainable agriculture and food security in the context of global change".

REFERENCES

- Amirkhani, M., Netravali, A.N., Huang, W., Taylor, A.G. (2016). Investigation of soy protein-based biostimulant seed coating for broccoli seedling and plant growth enhancement. *Hortscience*, 51(9), 1121–1126.
- Bengtsson, G., Bergwall, C. (2000). Fate of 15N labelled nitrate and ammonium in a fertilized forest soil. *Soil Biology and Biochemistry*, 32(4), 545–557.
- Colla, G., Rouphael, Y., Canaguier, R., Svecova, E., Cardarelli, M. (2014) Biostimulant action of a plantderived protein hydrolysate produced through enzymatic hydrolysis. *Front Plant Sci.*, 5, 2-14.
- Craigie, J.S. (2011). Seaweed extract stimuli in plant science and agriculture. *Journal of applied phycology*, 23(3), 371–393.

- Inselsbacher, E., Wanek, W., Strauss, J., Zechmeister-Boltenstern, S. & Müller, C. (2013). A novel 15N tracer model reveals: plant nitrate uptake governs nitrogen transformation rates in agricultural soils. *Soil Biology and Biochemistry*, 57. 301–310.
- Mihalache, D., Vrînceanu, N., Teodorescu, R.I., Mihalache, M., Bacău, C. (2019). Evaluation of the effect of 15N-labeled fertilizers on maize plant. *Romanian Biotehnological Letters*, 24(1), 193–199.
- Möller, K., Schulthei
 ß, U. (2015). Chemical characterization of commercial organic fertilizers. Archives of Agronomy and Soil Science, 61(7), 989–1012.
- Olivares, F.L., Busato, J.G., De Paula, A.M., da Silva Lima, L., Aguiar, N.O., Canellas, L.P. (2017). Plant growth promoting bacteria and humic substances: crop promotion and mechanisms of action. *Chemical and biological technologies in agriculture*, 4(1), 1–13.
- Rasmussen, J., Gjettermann, B., Eriksen, J., Jensen, E.S., Høgh-Jensen, H. (2008). Fate of 15N and 14C from labelled plant material: Recovery in perennial ryegrass–clover mixtures and in pore water of the sward. Soil Biology and Biochemistry, 40(12), 3031– 3039.
- Reddy, G.B., Reddy, K.R. (1993). Fate of nitrogen-15 enriched ammonium nitrate applied to corn. Soil Science Society of America Journal, 57(1), 111–115.
- Scheiner, J.D., Gutiérrez-Boem, F.H., Lavado, R.S. (2002). Sunflower nitrogen requirement and 15N fertilizer recovery in Western Pampas, Argentina. *European Journal of Agronomy*, 17(1), 73–79.
- Sestili, F., Rouphael, Y., Cardarelli, M., Pucci, A., Bonini, P., Canaguier, R., Colla, G. (2018). Protein hydrolysate stimulates growth in tomato coupled with

N-dependent gene expression involved in N assimilation. *Frontiers in plant science*, *9*, 1233.

- Stevens, W.B., Hoeft, R.G., Mulvaney, R.L. (2005). Fate of nitrogen-15 in a long-term nitrogen rate study: II. Nitrogen uptake efficiency. *Agronomy Journal*, 97(4), 1046–1053.
- Takebayashi, Y., Koba, K., Sasaki, Y., Fang, Y. & Yoh, M. (2010). The natural abundance of 15N in plant and soil-available N indicates a shift of main plant N resources to NO from NH along the N leaching gradient. Rapid Communications in Mass Spectrometry: An International Journal Devoted to the Rapid Dissemination of Up-to-the-Minute Research in Mass Spectrometry, 24(7), 1001–1008.
- Tudor, E., Traian, C., Sîrbu, C., Dumitru, M., Grigore, A., Parvan, L. (2017) Fertilizers for the treatment of iron chlorosis. physico-chemical and agro-chemical propertiers. *Revista de chimie*, 68(1), 65–71.
- Watzka, M., Buchgraber, K., Wanek, W. (2006). Natural 15N abundance of plants and soils under different management practices in a montane grassland. *Soil Biology and Biochemistry*, 38(7), 1564–1576.
- Yang, G.Z., Chu, K.Y., Tang, H.Y., Nie, Y.C., Zhang, X.L. (2013). Fertilizer 15N accumulation, recovery and distribution in cotton plant as affected by N rate and split. *Journal of Integrative Agriculture*, 12(6), 999–1007.
- Zhang, L., Wu, Z., Jiang, Y., Chen, L., Song, Y., Wang, L. & Ma, X. (2012). Fate of applied urea 15N in a soilmaize system as affected by urease inhibitor and nitrification inhibitor. *Plant, Soil and Environment*, 56(1), 8–15.